

M216KASP

For Serial Nos. 240,000 & Higher

PARTS MANUAL



METRO® 21

ZONE START SELF PROPELLED MODEL

CONGRATULATIONS on the purchase of your new Exmark mower. This product has been carefully designed and manufactured to give you a maximum amount of dependability and years of trouble–free operation.

If additional information is needed, or should you require trained mechanic service, contact your authorized Exmark equipment dealer or distributor.

If you need to order replacement parts from your dealer, always give the model number and serial number of your mower as well as the part number, description and quantity of the part needed.

The Serial No. plate is located on the top of the mower deck on the right hand rear corner.

For ease of ordering and reference, we suggest that you record the information requested in the following identification table.

Model No.	
Serial No.	
Engine Model No.	
Engine Serial No.	
Date Purchased	

Paste Label From	
iterature Packet Here	

EXMARK PARTS PLUS® PROGRAM


EFFECTIVE DATE: September 1,1995

Program

If your Exmark dealer does not have the Exmark part in stock, Exmark will get the parts to the dealer the next business day or the part will be FREE* Guaranteed!!

How the Program Works

- If dealer does not have part in stock for a "down" unit at the time of request by customer, the dealer contacts his distributor by 1:00 p.m., local time, and requests Exmark Parts Plus® shipment of six (6) line items or less.
- Distributor ships part(s) to dealer or customer, as requested by dealer, same day, overnight UPS Distributor bills dealer for part and freight charges where applicable.



- 3. If distributor does not have the part(s) in stock to satisfy Exmark Parts Plus® order, he contacts Exmark by 3:00 p.m., central time, with an Exmark Parts Plus® order of six (6) line items or less.
- 4. If order is received by 3:00 p.m. central time, Exmark ships part(s) direct to dealer or customer, as requested by distributor, same day, overnight UPS, Exmark bills the distributor for parts and shipping charges, where applicable.
- 5. The customer pays for the <u>part</u> and <u>freight</u> if it is shipped under the Exmark Parts Plus[®] and if it arrive in accordance to the program.
- 6. Who pays for the <u>part</u> and <u>freight</u> if it fails to arrive overnight in accordance to the program?
 - A. Under any circumstance the customer does not pay.
 - B. If the part does not arrive overnight due to:
 - 1. The dealer not submitting the Exmark Parts Plus® order to his Exmark distributor by 1:00 p.m., the dealer pays for the part and freight
 - 2. The Distributor being unable to ship the part the same day or not submitting the Exmark Parts Plus® order to Exmark by 3:00 p.m., central time, the Distributor pays for the part and freight.
 - 3. Exmark being unable to ship the part and the Exmark parts order is received by 3:00 p.m., central time, Exmark pays for the part and freight.
 - 4. If the part does not arrive overnight due to the shipper (UPS), the shipper pays for the freight and Exmark pays for the part.

The following restrictions apply — The Exmark Parts Plus® Program is available only through participating Exmark Dealers and applies only to orders submitted on this program Monday through Thursday. Parts Plus service is available only in the 48 contiguous United States. UPS has initiated a Saturday delivery program to many areas of the continental United States and can be requested for an overnight shipment on Friday to be delivered Saturday. The next day air charge, plus the Saturday delivery fee will be the responsibility of the purchaser. Exmark Mfg. will assume no responsibility for Saturday delivery shipments. To qualify, all Exmark Parts Plus® orders must be received by Exmark by 3:00 p.m., central time. Orders must be six (6) line items or less. Exclusions from the Exmark Parts Plus® Program are: Any wholegood or accessory in its entirety, engines and engine replacement parts, 5–speed Peerless transmissions and 5–speed transaxles, hydraulic or hydrostatic wheel motors, cutter decks and engine decks or any item exceeding United Parcel Service size and weight restrictions.

Due to UPS restrictions, aerosol spray paint is considered a hazardous material and cannot be shipped via UPS next day or Second Day Air.

Exmark Manufacturing stocks a limited supply of parts for transaxles, pumps and wheel motors. These parts can be ordered for Next Day Air shipment but will not be guaranteed per the Parts Plus Program.



READ OPERATOR'S MANUAL BEFORE OPERATING OR SERVICING EXMARK EQUIPMENT.

TABLE OF CONTENTS

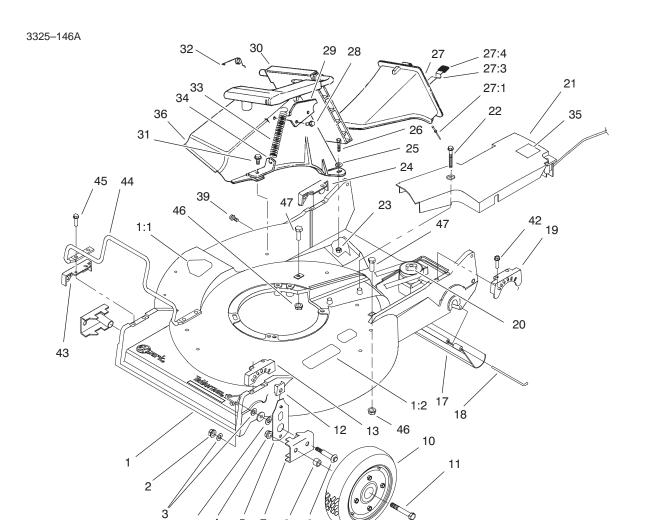
Description	Page
Housing Assembly	4
Front Wheel & Tire Assembly No. 53-7720	5
Gear Case Assembly No. 74–1861	6
Engine and Blade Assembly	7
Handle Assembly	8
Rear Axle Assembly	9
Rear Wheel & Tire Assembly No. 74–1720	10
Grass Bag Assembly No. 100–2886	11

Service Assemblies

Parts within service assemblies have reference numbers in the form *X:Y. X* is the reference number of the service assembly and *Y* is a sequential number unique to each part within the service assembly.

For example, a wheel assembly might be identified by reference number 6, the tire by 6:1, the valve by 6:2, and the wheel by 6:3. When you order the assembly identified by reference number 6, you receive all parts identified by reference numbers 6:1, 6:2, and 6:3. However, you may also order any part individually.

Reference numbers of this type appear in part lists and as callouts in illustrations.

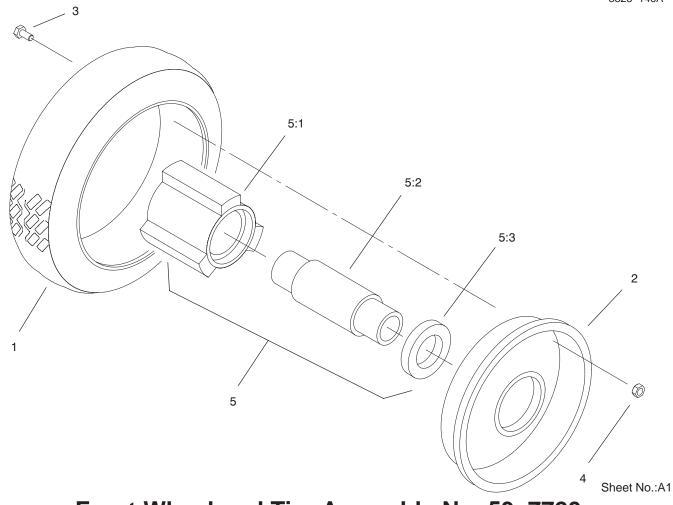


Sheet No.:2

Housing Assembly

Ref. No.	Part No.	Qty.	Description
1	98–8027	1	Housing ASM
1:1	39–5770	1	Decal-Ďanger
1:2	100-3279	1	Decal-Instruction,
			Safety
2	3296–6	2	
3	40–1940	4	Washer
4		2	Nut-Conelock
5	66–7560	2	Front Spring Arm ASM
6		2	Washer-Thrust
7	61–8300	2	Arm-Pivot, Front
8		2	Spacer–Wheel
9	27–6232	2	Bolt–Wheel
10	53–7720	2 2 2 2 2 2 2 2	Wheel & Tire ASM
	323–12	2	Screw-HH
	25–7740	2	Knob–Arm
	49–8760	1	Quadrant–Front, LH
17	44–0580	1	Shield–Trailing
18		1	Rod-Shield
19	49–8740	1	Quadrant-Rear, LH
20		1	Gear Case ASM
	99–6298	1	Cover–Belt
22		2	
23		2	Nut-Lock NI
	49–8750	1	Quadrant-Rear, RH
25		2	Washer-Flat
26	321–7	2	Screw-HH

Ref. No.	Part No.	Qty.	Description
27 27:1 27:3 27:4 28 29 30 31 32 33 34 35 36 39 42 43 44 45 46 47	76–4650 46–8090 93–3154 93–7351 46–6811 80–3770 76–4660 71–9350 52–2620 82–9152 46–6810 49–2040 49–8770 99–6722 32144–86	1 1 1 1 1 1 1 1 1 4 1 1 4 2 2	Discharge Plug ASM Rivet—Head, Flat Latch—Plug, Discharge Grip—Latch Screw—Plastite Latch—Plate Discharge Door ASM Screw—HWH Retainer—Door Spring—Door Bracket—Spring Label—Grease Tunnel—Discharge Screw & Washer ASM Screw—Tapping Quadrant—Front, RH Guard—Engine Screw—HH Nut—Lock, NI Screw—HH

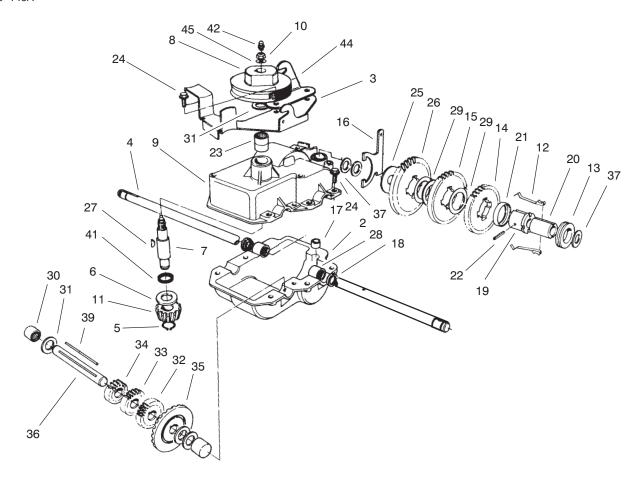


Front Wheel and Tire Assembly No. 53–7720

Ref. No.	Part No.	Qty.	Description	Ref. No.	Part No.
1 2 3 4 ★5 5:1 5:2 5:3	53–7740 53–7780–06 321–2 3296–42 52–2410 52–2440 52–2450	1 2 4 4 1 1 1 2	Screw-HH		

Ref. No.	Part No.	Qty.	Description

[☆] Not serviced

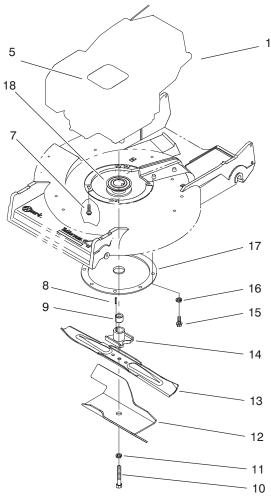


Sheet No.:A2

Gearcase Assembly No. 74–1861

Ref. No.	Part No.	Qty.	Description
2	74–1920	1	Case-Gear, Lower
3	49-8461-03	1	Bracket-Guide, Belt
4	74–1890	1	Shaft-Output
5	32151–57	1	Ring–Retaining
6	47–2910	1	Washer-Thrust
7	68–8190	1	Shaft-Input
8	39–6740	1	Pulley .
9	74–1880	1	Case–Gear, Upper
10	3296–5	1	Nut-Lock NI
11	39–6660	1	Pinion-Bevel
12	29-9330	2	
13	29-9340	1	Collar–Shift
14	42-4740	1	Gear-38 Tooth
15	29–9271	1	Gear-42 Tooth
16	60–8870	1	Yoke-Shift
17	29–9570	1	Bushing-Yoke
18	47–6730	2	Seal–Oil
19	55-8010	1	Sleeve-Gear
20	39–6720	1	Sleeve
21		1	Retainer–Key
22	3285–19	1	Pin-Groove
23	47–7270	2	
24	49–2040	6	Screw–Tapping
	29–9690	1	Washer
26	46–3560	1	Gear
27	3257–1	2	Key–Woodruff

Ref. No.	Part No.	Qty.	Description
28 29 30 31 32 33 34 35 36 37 39 41 42 44	252–103 36–4792 39–6650 46–3550 46–3540 74–1760 53–7950 36–4780 39–7842 47–7260	2 3 2 4 1 1 1 1 3 1 1 1 1	Bearing-Roller Washer Bearing-Closed Washer-Thrust Gear-18t Gear-12t Gear-Bevel Shaft-Intermediate Washer Key Seal Zerk Brake-Engage, Traction Washer-Flat

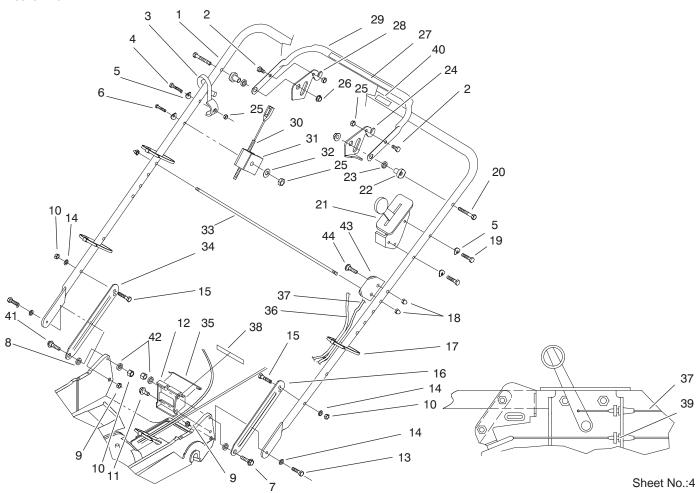


Sheet No.:3

Engine and Blade Assembly

	Ref. No.	Part No.	Qty.	Description
	☆1		1	Engine–Kawasaki, FC150V–FS29
	5	1–213387	1	Decal-Recoil
	7		3	Screw–Mount, Engine
	8 9	27–6300 99–6279	1 1	Key-Square
	9	99-6279	'	Spacer–Blade Retainer
	10	26-0670	1	Screw-Blade
	11		1	Washer-Lock
	12		1	Stiffener-Blade
	13 14		1 1	Blade – 21" Retainer–Blade
	15		3	Screw-HH
	16		3	Washer-Lock, Internal
	17		1	Protector–Crankshaft
	18	100–1586	1	Pulley–Driver
- 1		I	I	

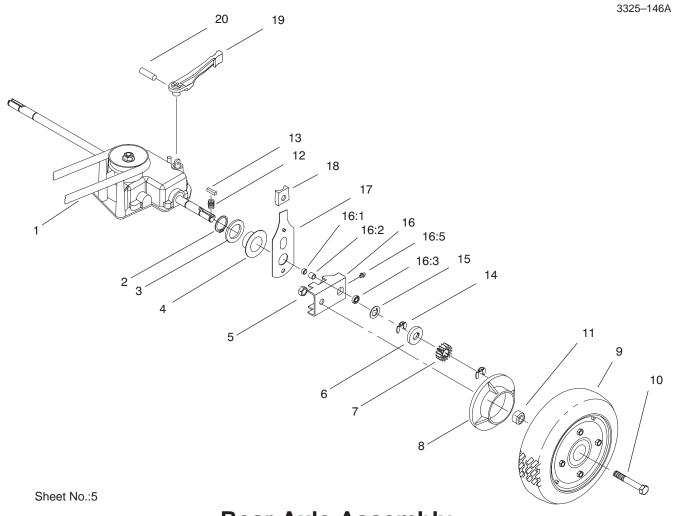
Ref. No.	Part No.	Qty.	Description



Handle Assembly

Ref. No.	Part No.	Qty.	Description
1	98-2000-03	1	Handle
2	321–4	2	Screw-HH
3	46-8081	1	Guide-Rope
4		1	Screw-HH
5	3–7501	4	Washer
6	321–15	1	Screw-HH
7		1	Screw-Shoulder
8	3–3287	2	Spacer-Latch, Handle
	3296–47	2	Nut-Lock, NI
10	3296–29	4	
	32144–70	1	Screw-HH
12	74–1741	1	Bracket-Adjustment,
			Traction
	322–6	2	Screw-HH
1	3290–456	4	
1	322–7	2	Screw-HH
1	103–0143	1	Latch–Handle, LH
	3290–378	4	Tie-Cable
1	32111–7	3	Nut-Cap
	321–13	2	Screw-HH
1	322–11	2	
21	82–9952	1	Bracket–Control, Throttle
22	49–1630	2	Spacer–Support
23		2	Spacer–Nylon
24	1	1	Lever–Control

Ref. No.	Part No.	Qty.	Description
25 26 27 28 29 30 31 32 33 34 35 36 37 38 39 40 41 42 43	3296-42 3296-58 1-213242 77-5270 61-8270-03 99-6291 46-6980 3256-22 48-2810 103-0142 46-7030 74-1791 70-1061 74-1970 32151-86 104-1329 27-7211 3256-23 104-1326	4 2 1 1 1 1 1 1 1 1 1 2 1 1 2 1 1 2 1	Nut-Lock NI Nut-Lock NI Decal-Traction Lever-Control Bar-Control Cable-Brake Support-Cable Washer-Flat Rod-Support, Bag Latch-Handle,RH Retainer-Cable Cable-Traction Cable-Throttle Decal-Position, Gear E-Ring Decal-Hearing Protection Screw-Shoulder Washer-Flat Plate - Bag Aligning

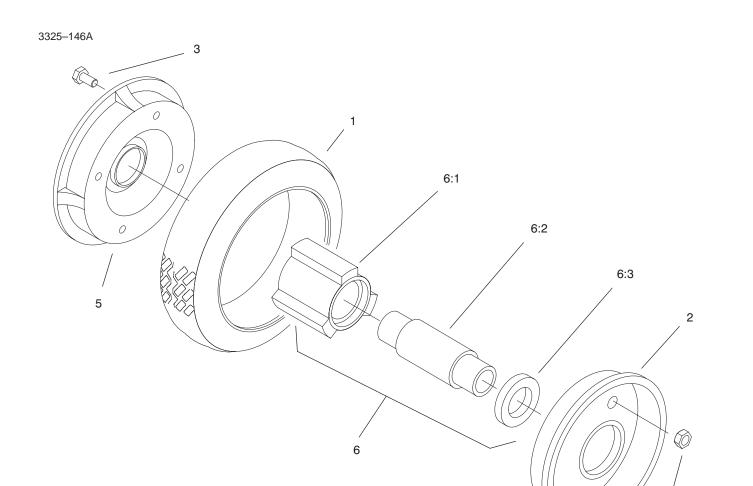


Rear	Axle	Assembly
------	-------------	-----------------

Ref. No.	Part No.	Qty.	Description
1	1-213237	1	V–Belt
2	32151–36	2	Ring-Retaining
3	74–1810	2	Washer
	48–2170	2 2	Cap–End
5	32152–2	2	Nut–Conelock
	62–3830	2	Washer–Thrust, Outer
7	39–9160	2	Gear–Pinion
8	74–1640	2 2	Cover–Wheel
9	74–1720	2	Wheel & Tire ASM
10	323–13	2 2 2	Screw-HH
11	74–1650	2	Spacer–Cover, Wheel
12	39–9650	2	Spring-Compression
13	612066	2	Key
14	32151–68	4	Ring–Retaining
15	49–7700	2	Washer–Thrust, Outer
16	74–1851	2	Pivot Arm ASM
16:1	47–6730	1	Seal–Oil
16:2	48–2060	1	Bearing-Roller
16:3	52-2450	1	Bearing-Wheel
16:5	92–6316	1	Zerk-Drive, Special
17	66–7561	2	Rear Spring Arm ASM
_	25–7740	2	Knob–Arm
	74–1960	1	Lever-Shift
I	32121–99	1	Pin-Coil
*99	100–2512	1	Tube-Oil Drain

Ref. No.	Part No.	Qty.	Description

Not illustrated

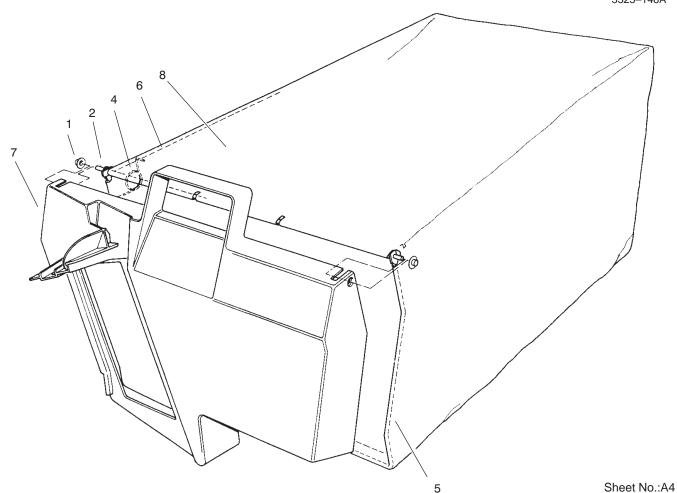


Rear Wheel and Tire Assembly No. 74–1720

Sheet No.:A3

Ref. No.	Part No.	Qty.	Description	Ref. No.	Part No.	Qty.	Description
1 2 3 4 5 ★6 6:1 6:2 6:3	52–2410 52–2440	1 1 4 4 1 1 1 1 2	Tire Plate–Wheel, Half Screw–HH Nut–Lock NI Wheel Half/Gear ASM Hub & Bearing ASM Hub–Bearing Spacer–Bearing Bearing–Wheel				

[☆] Not serviced



Grass Bag Assembly No. 100–2886

1 3290–422 2 33–4820 1 Hinge–Door, Bag Spring Frame–Bag, Upper 7 48–2840 1 Door–Bag, Grass 8 98–8017 1 Bag—Grass	Ref. No.	Part No.	Qty.	Description	Ref. No.	Part No.	Qty.	Description
	1 2 4 5 6 7	3290-422 33-4820 36-6910 42-4020 42-4030 48-2840	2 1 2 1 1	Nut-Push Hinge-Door, Bag Spring Frame-Bag Frame-Bag, Upper Door-Bag, Grass	rei. No.	T dit No.	Q(y).	Description

SEE EXMARK'S COMPLETE LINE OF PRODUCTS FOR TURF CARE

LAZER Z®

LAZER Z® HP

TURF RANGER®

TURF TRACER®

TURF TRACER® HP

VIKING HYDRO

METRO®

METRO® HP

SELF STEERING SULKY

GRASS CATCHER

MICRO MULCH[™] ACCESSORY

©2001 EXMARK MFG. CO. INC INDUSTRIAL PARK BOX 808 BEATRICE NE. 68310

ALL RIGHTS RESERVED

FORM NO. 3325-146 Rev A (402) 223-6300 FAX (402)223-6384

PRINTED IN U.S. A

